

Concept Catalog


Featuring: Product Snapshots – Offerings and Selections



The Standard of Comparison since 1885

www.beldenbrick.com

Extruded Brick



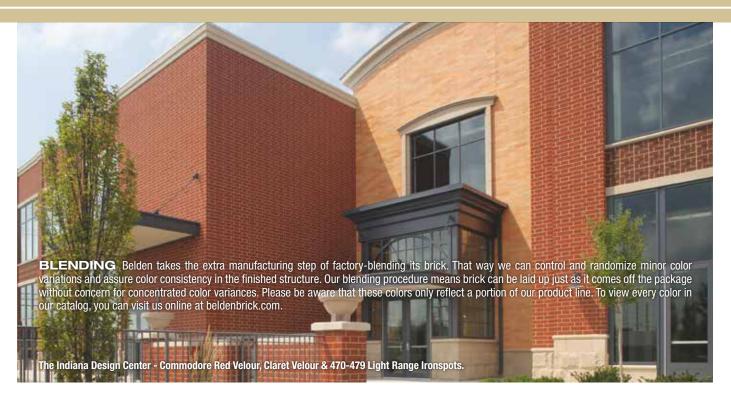




TEXTURES & SIZES Belden Brick is offered in textures that range from the sand mold finish of colonial times to rugged randomly textured styles... vertically grooved styles or silky finishes. Each texture can make its own distinctive contribution to the visual impact you seek. Belden Brick is regularly manufactured in twenty different sizes.



We make brick in a broad range of colors and textures. Space does not permit showing all of them within this catalog. The following pages do offer a sampling of that range. To inspect the many other Belden Brick choices, please visit us online or call us for your nearest Belden Brick distributor. Because of printing limitations and lighting variances, the colors shown below may vary from the actual brick. We recommend requesting sample brick before making selections.





Molded Brick



POLAR WHITE CLEAR



ALAMO BLEND




MANCHESTER BLEND




ST. ANNE BLEND



ST. ANNE CLEAR




KINGSPORT



ROSEWOOD CLEAR



ROSEWOOD BLEND




GARNET BLEND




BELCREST 310



BELCREST 360



BELCREST 500



BELCREST 560



BELCREST 650



BELCREST 760



Big Brick



Commercial Office Building Sienna Blend Velour and Lighthouse Velour Double Monarch



Monarch 3-5/8" x 3-5/8" x 15-5/8"



Double Monarch 3-5/8" x 7-5/8" x 15-5/8"




Utility 3-5/8" x 3-5/8" x 11-5/8"



Double Utility 3-5/8" x 7-5/8" x 11-5/8"





Carnegie Mellon University David A Tepper Quadrangle Moor Ruble Yudell Architects & Planners 21" Roman Custom Blend



Ambassador 3-5/8" x 2-1/4" x 15-5/8"





Roman 3-5/8" x 1-5/8" x 11-5/8"

City Line Pavers

CITY LINE PAVERS are available with several options. You have your choice of square edges, chamfered edges and spacer lugs in this product series. Two different size options are also available. Standard size 2-1/4" thick x 4" width x 8" length or Jumbo size 2-3/4" thick x 4" width x 8" length and available in 8" x 8".



Permeable Pavers

Available in 4" x 8"







REGIMENTAL FULL RANGE RED (BASKET)

REGIMENTAL RED (HERRINGBONE)

WHEATFIELD (RUNNING)



CARBON BLACK

Belden Permeable Pavers are available in the same colors as City Line.





Belcrest/Beehive Pavers

BELCREST are available in Modular size, 2-1/4" thick x 3-5/8" width x 7-5/8" length.

BELCREST PAVERS



BELCREST 100



BELCREST 350





length 2 1/4 x 4 x 12 and 2 1/4 x 8 x 8.

BEEHIVE PAVERS



PAWNEE BLACK PAVER

BEEHIVE Pavers are available in 3 sizes: 2 1/4" thickness x 4" width x 8"



BELCREST 500



BELCREST 560



PAWNEE RED



MADRID * (2 1/4 x 4 x 8 only)





BELCREST 760




EBONY



470-479 DARK



Crestline Pavers





CRANBERRY



CRABAPPLE

OUTERBANKS



REMBRANDT

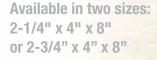


GEORGIAN

CRESTLINE SERIES PAVERS

meet ASTM C902, C1272 and are available with our

DUTCH CHAMFERED EDGE only.





VICTORIAN

SANDHILLS

Plank Pavers

Belden Brick Clay pavers are available in smooth and velour textures. Plank pavers can be ordered straight edge, or tumbled.



Private Residence Carbon Black, Sea Gray, 661 Flat Set Pavers



GRAYSTONE FLAT TUMBLED



SEA GRAY FLAT TUMBLED



DUTCH GRAY FLAT STRAIGHT EDGE



481-483 FLAT STRAIGHT EDGE



661 FLAT STRAIGHT EDGE



671 FLAT STRAIGHT EDGE



DUTCH GRAY FLAT STRAIGHT EDGE



FIELD GRAY FLAT STRAIGHT EDGE



GRAYSTONE FLAT STRAIGHT EDGE



SEA GRAY EDGE TUMBLED




SEAL BROWN FLAT STRAIGHT EDGE

Thin Brick

Thin Brick meet ASTM C1088 standard specification for Thin Veneer Brick Units made from clay or shale. In this specification, the term thin veneer brick shall be understood to mean clay masonry unit with a maximum thickness of 1-3/4".





Grade Exterior

Belden Brick manufactures thin brick to meet Grade Exterior with a weathering index of SW.

Types

Type TBS (Standard) – Thin veneer brick for general use in masonry.

Type TBX (Select) – Thin veneer brick for use in general masonry where a higher degree of precision and lower permissible variation in size than permitted for Type TBS is required.

Type TBA (Architectural) – Thin veneer brick for general use in masonry selected to produce characteristic architectural effects resulting from nonuniformity in size and texture of the individual units.

Thin Brick Products

Extruded Brick Units

- Manufactured to meet Type TBX. Available in 5/8" to 3/4" Flat Back Units and 3/4" only for Dovetail units. Dovetail units have 5/8" shell thickness plus 1/8" dovetail = 3/4" overall thickness.
- Capabilities to manufacture units up to 4" in height and 12" in length. Includes sizes ranging from Modular (2-1/4" x 7-5/8") to Utility (3-5/8" x 11-5/8").

Molded Brick Units

- Manufactured to meet Type TBA and available in 3/4" Flat Back Units only.
- Plant 3 Antique Colonials
 - Modular (2-1/4" x 7-5/8")
 - Jumbo Standard (2-5/8" x 8")
- Plant 8 Belcrest
 - Modular (2-1/4" x 7-5/8")
- Thickness 3/4"

Precast Requirements

- Waxing of Unit Faces available for Stretchers and Corners.
- Grinding of Units also available for length and height.
- Dimensional tolerances of plus 0 / Minus 1/16".

Shapes

THROUGH THE YEARS, Belden Brick has developed hundreds of customized shapes to meet specific design requirements. We stand ready to work with you in developing whatever additional special shapes you need for your particular design requirements. CUSTOM SHAPES If the special shape you need is not one we've previously made, be assured that our customizing department will be happy to work with you in developing it for you. For details, visit beldenbrick.com or call us at 330-456-0031. BRICK SCULPTURE Three-dimensional murals or decorative sculptured accent panels using brick can make particularly dramatic and enduring statements. Call on our experience with brick sculpture as part of your planning.



90° SOLDIER CORNER (SQUARE)



135° EXTERNAL SOLDIER CORNER



90° ROWLOCK CORNER



2 COURSE WATERTABLE ROWLOCK





BULLNOSE ROWLOCK MODULAR ACCENT SOLDIER, INTERNAL/EXTERNAL CORNER



WATERTABLE ROWLOCK



BULLNOSE STEP TREAD CORNER



BULLNOSE STRETCHER



135° EXTERNAL WATERTABLE CORNER



135° INTERNAL CORNER UTILITY



BULLNOSE STEP TREAD



12" COPING CAP



135° EXTERNAL CORNER W/ FALSE JOINT



BULLNOSE STEP TREAD



1" RADIUS BULLNOSE ROWLOCK



COVE ROWLOCK



DOUBLE RADIUS STRETCHER



FULL BULLNOSE STRETCHER



WATERTABLE ROWLOCK & INTERNAL CORNER









QUALITY BRICK FOR OVER 130 YEARS

TECHNICAL SUPPORT AND CONSULTATION

Our staff is available at all times to answer technical questions or consult with you on any aspect of your interest in brick. Call any one of our authorized distributors or call Jim Tann at our main office: (330) 456-0031.

A. Facing Brick: All brick specified and shown on drawing shall be (product name)

GUIDE TO SPECIFYING DIVISION 4 SECTION 04210 PART II PRODUCTS

2.01 BRICK

		as manu	factured by The Belden Brick Company, Canton, Ohio	
	1.	1. ASTM C216	, Grade SW, Type	
	2.	2. Dimensions X	X	
3. Provide brick similar in texture, color and all physical properties to those available.			nd all physical properties to those available	
		for inspection at the Architect/Engineer's office and/or as supplied on the approved		
		sample panel.		
	4.	4. Other Requirements (Optional)		
		a. Shapes: All special shapes are to b	pe used per architectural detail(s) #	
		as supplied to The Belden Brick Cor	mpany.	
		b.1 Minimum compressive strength	psi (if greater than 3,000 psi)	
		c.2 Maximum IRA g/min/3	30 sq.in.	
3.	Mortar: Conventional mortar shall conform with ASTM C270 under the guidelines			
	pr	provided in BIA Technical Notes, Series 8.		
PA	RT	RT III EXECUTION		
۹.	Во	Bonding: Lay masonry in	bond pattern as indicated.	
		Reference BIA Technical Note #30 for furth		
3.	То	ooling: Tooling shall conform to the guidelines provided in BIA Technical Notes #7B.		
Э.	Cl	Cleaning: Cleaning shall be as per guidelines in BIA Technical Note #20.		
4// (clea	leaning practices and product use shall also be in acco	ordance with cleaning agent manufacturers printed instructions.	
NΠ	TE	TES TO SPECIFIER:		
			per being the year of the last update). All A grade	
		den Brick complies with ASTM C216, grade		
00		A Type FBS – Brick for general use in mas		
		B Type FBX – Brick for general use in mase		
	D		on in size than permitted for type FBS is required.	
	\mathcal{C}		onry selected to produce characteristic architectural	
	U		iformity in size and texture of the individual units.	
WŁ	nen	en the type is not specified the requiremen		
		9,5-1-1-1-5,5-0,000 0,000 0,000		
Th	o 2	e ahove is ner ASTM Designation C216 Star	ndard Specification for Facing Brick	

BELDEN THE BELDEN BRICK COMPANY

700 West Tuscarawas • Canton, Ohio 44702

(Solid Masonry Units Made From Clay or Shale).

Phone: 330-456-0031 • Fax: 330-456-2694 • www.beldenbrick.com

16

A SAMPLING OF BELDEN BRICK AT WORK

UNIVERSITY / SCHOOL

Alice H. Cook House Cornell University Ithaca, NY Kieran Timberlake Associates, LLP

CAED BuildingKent State University
Kent, OH

Campus Cross Roads Notre Dame University South Bend, IN

David Letterman
Communication & Media Bldg
Muncie, IN
MSKTD & Associates Inc

Earth Sciences Building & Museum of Natural History Amherst, MA Payette

Grand Valley State University DeVos Center Grand Rapids, MI Design Plus Inc.

Leazar Hall NC State University Raleigh, NC Cannon Architects

Taconic Hills School Hillsdale, NY Rhinebeck Architectural & Planning

The Ohio State University Fisher School of Business Columbus, OH Karlsberger Co.

University of Cincinnat Mary Emory Hall Cincinnati, OH I. M. Pei

Convocation Center
Oakland, PA
Apostolou & Associates

Tepper HallCarnegie Mellon University
Pittsburgh, PA

CHURCHES

Arch Diocese Cathedral Knoxville, TN

Holy Angels Church Chagrin Falls, OH Zarzycki – Malik Architects

SHOPS / COMMERICAL

Crocker ParkWestlake, OH
Bialosky + Partners Architects

Mayfaire Town Center Wilmington, NC Cooper Carry, Inc.

Whole Foods Market Washington, DC Mushinsky Voelzke Associates

HEALTHCARE

Clarion North Medical Center Carmel, IN HKS, Inc.

Good Samaritan North Hospital Englewood, OH Earl Swensson Associates

The Eye Center
Columbus, OH
Gil Sass–AMB Development
Group

Womack Replacement Hospital Fort Bragg –Fayetteville, N.C. The Smith Group, Inc.

STADIUMS / ARENAS

Boston College Sports Complex Chestnut Hill, MA Sasaki Associates, Inc.

Busch Stadium St. Louis, MO HOK Architects

Miller Park Milwaukee, WI HKS, Inc. / NBBJ / Eppstein Uhen Architects

American Airlines Center Dallas, TX David M. Schwarz Architectural Services

University of Michigan Stadium Ann Arbor MI

OFFICE / CORPORATION

AT&T Offices
Monmouth County, NJ
CUH2A

Beaver Excavating Office Building Canton, OH

Central Mutual Insurance Co. Van Wert, OH Flad & Associates

The Millennium Building Canton, OH Wilson Architectural Group

New York State Police Troop G Headquarters Latham, NY

HIGH RISE

River House New York, NY Polshek Partnership Ismael Leyva Architects

Seaport Hotel World Trade Center Boston, MA The Stubbins Associates, Inc.